

Game sequence

On day 1, the besieged player needs to check the status of his supplies, which will determine the number of days it can hold if he can repel all the assaults. He then should follow a sequence which is repeated every day:

1 - Roll 2D10 to know if any random event could change the course of the siege (see § 11.6).

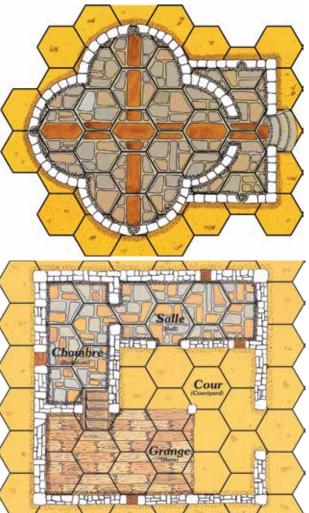
2 - Roll 1D10 to know who will get the initiative this day (see § 11.1.3).

3 - Bring the characters who were wounded the previous days and who healed back into plau

4 - The player who won the initiative decides which action he wants to perform (see § 11.4).

5 - If some characters have been wounded during the day, the players roll 1D10 for each wounded character and put him on the Record Sheet on the day he is supposed to heal (see § 11.1.5).

6 - After all actions have been performed, the siege marker is moved down one day on the Record Sheet.



SIEGE RECORD SHEET

Fire Table

17

11

5

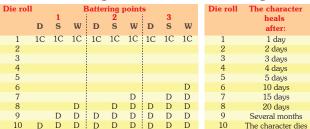


16	15	14	13	12
10	9	8	7	6
4	3	2	1	End of

Wounded Characters	Equipment under Construction	Stone Throwers
	44	

Battering table

Healing table



Key:

Siege

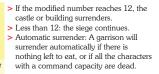
D : The structure is damaged D : Double stone wall C : Number of destroyed (Byzantine tower) battering points due to S : Simple stone wall damages to the siege engines. (farm, chapel) W : Wooden structure

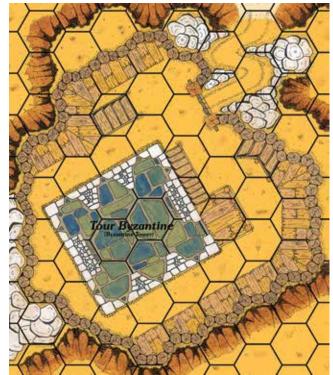
(stockade or gate)

Surrender Table

The besieging player rolls 1D10 and adds the relevant modification points that apply to the siege:

- +1 If the besiegers have at least twice the number of characters than that of the defenders:
- Or +2 If the besiegers have at least three times the number of characters than that of the defenders.
- +1 If the besiegers have breached the stockade or the building wall;
- Or +2 If the besiegers hold the stockade;
- Or +3 If the besiegers control the stockade, and have breached the tower walls.





Version 2.0 - May 2021